

60W Single Port Multi-Gig Power-over-Ethernet IEEE802.3bt Power Injector





Features

- Compliant with IEEE802.3bt Standard
- Compliant with Phihong Proprietary 12/5K Detection
- 4 Pair Powering +3, 4, 5, 6/-1, 2, 7, 8
- Non-Vented Case
- Multi-Gigabit Data Rates (1G, 2.5G, 5G, 10G) models available
- DoE Level VI Compliant
- ErP/Ecodesign Directive 2009/125/EC Regulation EU 2019/1782 Compliant
- Full Protection OCP, OVP
- Limited Power Source (LPS)
- 1-year Warranty

Applications

- IP telephones
- Wireless Network Access Points
- Security Cameras
- Bluetooth® Access Points
- WiMAX® Access Points

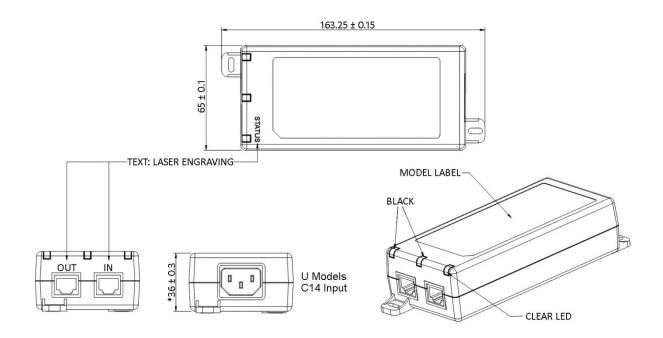


POE60U-1BT Specifications¹

	Model	POE60U-1BTE-R	POE60U-1BT-2-R	POE60U-1BT-5-R	POE60U-1BT-X-R		
	DC Output Voltage	56.0V					
Output	Max Current	1.07A					
	Output Power	60W @40°C; 30W @50°C					
	Data Speed	1G	2.5G	5G	10G		
	Regulation	53-57VDC					
	Ripple & Noise P-P(max) ²	200mV					
Input	AC Input Voltage Range	90 to 264VAC					
	AC Input Frequency	47 to 63Hz					
	Input Current	0.2A (RMS) max for 90VAC, 1.2A (RMS) max for 240VAC					
	In-rush Current	40A for 115VAC, max load; 80A for 230VAC, max load					
	No Load Power Consumption at 115VAC Input	≤ 0.21W					
	No Load Power Consumption at 230VAC Input	≤ 0.21W					
	115VAC Average Efficiency ³	≥ 88%					
	230VAC Average Efficiency ³	≥ 88%					
	230VAC 10% Load Efficiency ³	≥ 79%					
	Leakage Current	3.5mA max at 264VAC/50Hz					
Protections	Over-Voltage	<120V					
	Over-Current	Output #1 <650mA; Output #2 <650mA; Output #1 and #2 <1500mA					
	Short Circuit	The output can be shorted permanently.					
Environmental	Operating Temperature	-10°C to +60°C					
	Non-Operating Temperature	-20° to +65°C					
	Operating Humidity	5 to 90% RH max					
	Dielectric Withstand (HI-POT)	Primary to Secondary: 4242VDC for 1 min, 10mA Primary to Earth Ground: 2121VDC for 1 min, 10mA					
	Insulation Resistance	Primary to Secondary: >10M ohm for 500VDC Primary to Earth Ground: >10M OHM 500VDC					
Cafatu	Standards	cULus 60950-1, cULus 62368-1, IEC 60950-1, IEC 62368-1					
Safety Approvals and EMC	EMI Emissions	FCC Part 15 Class B, CAN ICES-003(B)/NMB-003(B), EN 55032/CISPR 32 Class B Conducted and Radiated					
	Harmonic Current Emissions	IEC 61000-3-2					
	Voltage Fluctuations & Flicker	IEC 61000-3-3					
	Immunity	EN 55035/CISPR 35: IEC 61000-4-2 (Contact: ±6KV, Air: ±8KV), IEC 61000-4-3, IEC 61000-4-4, IEC 61000-4-5 (± 2kV), IEC 61000-4-6, IEC 61000 4-8, IEC 61000-4-11					
Mechanical	Dimensions (L x W x H)	163.25mm (6.43in) x 65.0mm (2.56in) x 36.0mm (1.42in)					
	Weight	500g					
	Input Connector		IEC320 C14				
	Output Connection	+pins 3,4,5,6/ -pins 1,2,7,8					
	Data In/Output Connector	Shielded RJ45					
	LED Indicators	Solid Green – Power good and output "ON" Blink Amber (short, slow) – Waiting for Valid Connection/Detection 4.5.3 Blink Amber (long, fast) – Fault Condition (Over Current or Shorted) 4.5.4 Blink Amber & Green – Detection is Invalid					
Notes	 The specifications defined are at ambient temperature of 25°C, unless otherwise specified. 20MHz bandwidth frequency oscilloscope, add a 0.1μF multilayer Cap. and Low ESR Electrolytic Cap. (10μF) at output connector terminals (nominal line voltage, full load). Efficiency is measured after 30 minutes burn-in. 						



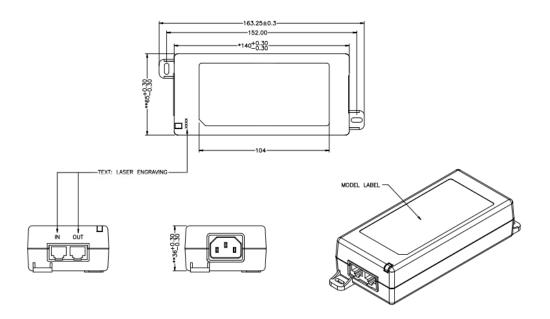
Outline Drawing POE60U-1BTE-R





Outline Drawing

POE60U-1BT-2-R, POE60U-1BT-5-R, POE60U-1BT-X-R





Supplier's Declaration of Conformity 47 CFR § 2.1077 Compliance Information

Phihong USA Corporation 47800 Fremont Boulevard Fremont, CA 94538 Telephone: (510) 445-0100

www.phihong.com

This device complies with/The devices in this product series comply with part 15 of the FCC Rules. Operation is subject to the following two conditions: (1) This device may not cause harmful interference, and (2) this device must accept any interference received, including interference that may cause undesired operation.

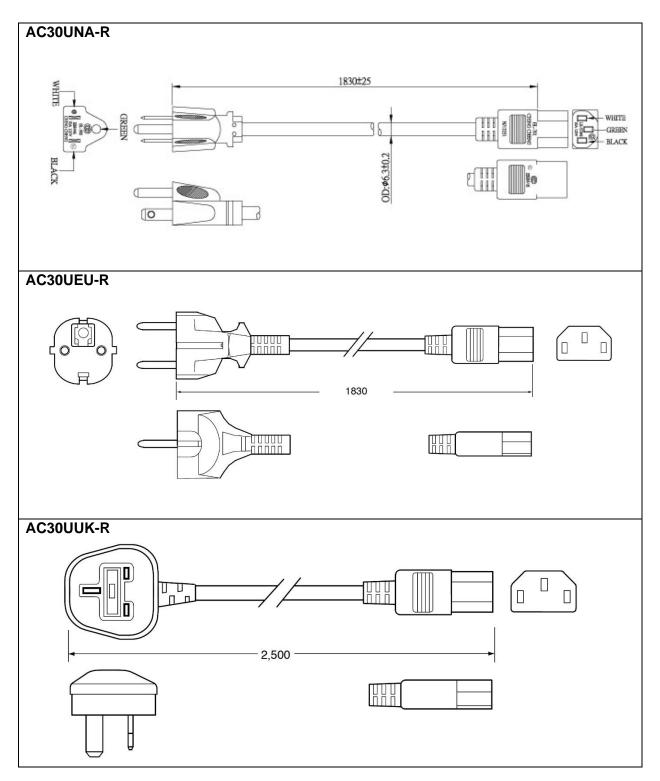


C14 Line Cords - Sold Separately

Model		AC30UNA-R	AC30UEU-R	AC30UUK-R
	Plug Type	North America NEMA 5-15P	Continental Europe CEE 7VIII	United Kingdom BS 1363
	Connector	IEC320 C13	IEC320 C13	IEC320 C13
	Wire Size	18 AWG	0.75mm	1.0mm
Specifications	Temperature	60°C	70°C	70 °C
	Amperage Rating	10A	6A	10A
	Voltage Rating	125V	250V	250V
	Cable Length	1830mm	1830mm	2500mm
Safety Appro	ovals	CSA; UL	CEBEC; DEMKO; DVE; FIMKO; GOST; IMQ; KEMA; NEMKO; NF; OVE; SEMKO	BSI; Safety Mark
Photos				
			The state of the s	



C14 Line Cords Outline Drawings



Mouser Electronics

Authorized Distributor

Click to View Pricing, Inventory, Delivery & Lifecycle Information:

Phihong:

POE60U-1BT-X POE60U-1BT-2 POE60U-1BT-5 POE60U-1BTE POE60U-1BT-5-R POE60U-1BTE-R